DIFFUSED SEMICONDUCTOR PRESSURE TRANSMITTER

STANDARD AND METRIC MODELS

Twist-lock style.

4 to 20 mA Output 0-15 to 0-300 psi-Standard Models 0-1 to 0-25 bar-Metric Models

PX6000/PXM6000 Series



- ✓ High Reliability
- ✓ Long-Term Stability
- All Stainless Steel Case
- ✓ Vacuum Range Available
- Built-In Temperature Sensor

Applications

- Automotive Testing
- Research and Development
- ✓ Engineering Testing and Evaluation
- Production Testing
- Flight Recorders
- Engine Monitoring
- ✓ Ground Support **Equipment**

OMEGA's PX6000/PXM6000 Series pressure transducers fit easily into many applications. These low-cost transducers are small and light, and mounting requires no bulky structures. Users can select from 3 electrical terminations and 6 pressure fittings. The sensor is a small [about 2.54 mm (0.1") square] silicon chip, with 4 diffused strain gages mounted in the stainless steel case. Laser-trimmed resistors provide temperature compensation and adjust zero balance and span. The 4 to 20 mA output easily interfaces with most control and data acquisition systems. The PX6000/PXM6000 uses solid state media isolation for improved reliability. Thin films of chemically inert materials are deposited or grown on the chip surface to

provide electrical isolation between the sensor and pressure medium. These sensors are less sensitive to vibration and more dependable in high-shock environments because the films add no significant mass. Corrosion resistance is outstanding, and the isolation will remain effective because there are no gel or oil columns to deteriorate.

SPECIFICATIONS

Excitation: 12 to 40 Vdc unregulated Output: 4 to 20 mA adjustable ±10% FS Load Impedance (Maximum): 50 x (V - 10) Ω where V = supply voltage (40 Vdc maximum)

Zero Balance:

4 mA adjustable ±10% FS

Dielectric Isolation Resistance: 100 $M\Omega$ minimum at 45 Vdc applied between the case or a conductive medium and the bridge circuit

Sensing Element:

4-active-arm bridge using a micromachined diffused silicon diaphragm sensor, thin-film media and dielectric isolation barriers

Temperature Sensor: Output resistance @ 24°C (75°F) 900 to 1500

Temperature Coefficient:

8% minimum, 10% maximum per 55.5°C (100°F)

Accuracy: Combined linearity, hysteresis and repeatability ≤±0.25% FS for all ranges

Operating Temp Range: -29 to 85°C (-20 to 185°F)

Compensated Temp Range: -29 to 85°C (-20 to 185°F)

Thermal Effects:

Span: ≤±0.02% of FS/°F **Zero:** ≤±0.02% of FS/°F

Vibration Sensitivity: At 20 g peak sinusoidal vibration from 10 to 2000 Hz (½" D.A.), the output shall not exceed 0.04% FS/g for 15 psi range to 0.005% FS/g for 100 psi and above

Natural Frequency: Greater than 35 kHz for 100 psi and above

STANDARD PX6000L1-100GI, shown actual size.

Shock: 100 g, 11 ms half sine wave

without damage

Proof Pressure: 2 times rated pressure will not cause changes in performance beyond the specified tolerances

Burst Pressure: 3 times rated pressure for pressure ranges below 200 psi, or 2.5 times rated pressure for pressure ranges above 200 psi, will not cause rupture of the pressure sensor

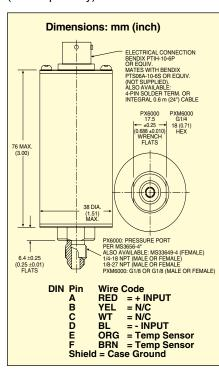
Wetted Parts: 316 stainless steel. silicon, Pyrex® glass, epoxy, Kovar® Electrical Connection: PTIH-10-6P (standard), 0.6 m (2') cable or 4-pin solder terminal header (optional)


Pressure Port: See dimensional drawing below

Weight: 170 g (6 oz) typical

Mating Connector: PTS06A-10-6S

(sold separately)





DIFFUSED SEMICONDUCTOR PRESSURE TRANSMITTER

STANDARD CUSTOM CONFIGURATIONS

PX6000 PRESSURE CONNECTION [1] [2] A = 1/27 NPT male B = 1/27 NPT female C = 1/4-18 NPT male D = 1/4-18 NPT female L = MS33656-4 male M = MS33649-4 female	RANGE (psi) [3] 30* 015 020 050 100 200 300 * Refer	UNITS [4] VAC A,G A,G A,G A,G A,G A,G A,G A,G A,G	OUTPUT [5] I = 4 to 20 mA output	OPTIONS [6] CAL11 = 11-point NIST calibration additional cost ()ft = Optional cable length in feet
0 = 0.6 m (2') PVC cable (std) additional cost/ft over 0.6 m (2') 1 = PTIH-10-6P connector (or equal, no charge). Mating connector (sold separately), order PT06A-10-6S(SR) 3 = 4-pin eyelet header (no charge temp sensor not available on 4-pin connector 6 = mini DIN connector (no charge no temp sensor	- 30 Vac range is all other ranges a		To order a control of the control of	trical connection essure range ssure units

Ordering Examples: PX6000M1-100GI, 100 psi vented gage pressure transducer with MS33649-4, female pressure connection, PT1H-10-6P electrical connector, 4 to 20 mA output. **PTS06A-10-6S**, mating connector (sold separately).

PX6000L1-015AI, 15 psi absolute pressure transducer with MS33656-4, male pressure connection, PTIH-10-6P, electrical connector and 4 to 20 mA output. **PTS06A-10-6S**, mating connector (sold separately).

METRIC CUSTOM CONFIGURATIONS

PXM6000 PRESSURE ELECTRICAL CONNECTION [1] [2] MA = G%B Male additional cost MB = G%B Female no charge MC = G%B Male additional cost MD = G%B Female no charge 0 = 3 m (10') cable (std) additional cost/m over 3 m (10')	RANGE (BAR) [3] -1 1.0 1.6 4.0 6.0 10 16 25	UNITS [4] VA,GGGGGGGAA,A,A,A,A,A,A,A,A,A,A,A,A,A,A	OUTPUT [5] I = 4 to 20 mA	OPTIONS [6] CAL11 = 11-point calibration certificate additional cost ()m = Optional cable length in meters
1 = PTIH-10-6P connector (or equal, no charge) Mating connector (sold separately), order PT06A-10-6S(SR) 3 = 4-pin eyelet (no charge) no temp sensor 6 = mini DIN connector (no charge) no temp sensor			 Select a p Select ele Select a p Select pre or sealed Select out 	ctrical connection pressure range essure units – absolute, gage gage

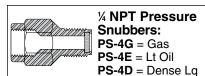
Ordering Examples: PXM6000MB0-010BARGI, 10 bar gage pressure transducer with $G^1/6B$ female connection and 3 m (10') cable termination.

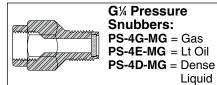
PXM6000MD1-010BARAI, 10 bar absolute pressure transducer with $G^{1}/4B$ female connection and twist-lock connector. **PTS06A-10-6S,** mating connector (sold separately).

STANDARD MODELS



METRIC PXM6000MC1-010BARAI, shown actual size.





ACCESSORY

	DESCRIPTION
PTS06A-10-6S	Mating connector for PX6000 units with PTIH-10-6P electrical connection
	electrical connection

Liquid

To Order				
Models with 4 to 20 mA Output, ¼ NPT-M Pressure Connection, Integral Connector				
RAN	IGE	MODEL NO.	COMPATIBLE METERS*	
VACUUM				
30 to 0 inHg	102 to 0 kPa	PX6000L[*]-30VACI	DP41-E, DP25B-E, DP24-E	
ABSOLUTE	PRESSURE			
0 to 15 psi	0 to 1.0 bar	PX6000L[*]-015AI	DP41-E, DP25B-E, DP24-E	
0 to 20 psi	0 to 1.4 bar	PX6000L[*]-020AI	DP41-E, DP25B-E, DP24-E	
0 to 50 psi	0 to 3.4 bar	PX6000L[*]-050AI	DP41-E, DP25B-E, DP24-E	
0 to 100 psi	0 to 6.9 bar	PX6000L[*]-100AI	DP41-E, DP25B-E, DP24-E	
0 to 200 psi	0 to 13.8 bar	PX6000L[*]-200AI	DP41-E, DP25B-E, DP24-E	
0 to 300 psi	0 to 20.7 bar	PX6000L[*]-300AI	DP41-E, DP25B-E, DP24-E	
GAGE PRES	SURE			
0 to 15 psi	0 to 1.0 bar	PX6000L[*]-015GI	DP41-E, DP25B-E, DP24-E	
0 to 20 psi	0 to 1.4 bar	PX6000L[*]-020GI	DP41-E, DP25B-E, DP24-E	
0 to 50 psi	0 to 3.4 bar	PX6000L[*]-050GI	DP41-E, DP25B-E, DP24-E	
0 to 100 psi	0 to 6.9 bar	PX6000L[*]-100GI	DP41-E, DP25B-E, DP24-E	
0 to 200 psi	0 to 13.8 bar	PX6000L[*]-200GI	DP41-E, DP25B-E, DP24-E	
0 to 300 psi	0 to 20.7 bar	PX6000L[*]-300GI	DP41-E, DP25B-E, DP24-E	
•		PX6000L[*]-300GI	DP41-E, DP25B-E, DP24-E	

Comes complete with 5-point NIST traceable calibration.

[*] = Insert "0" for 0.6 m (2') cable, "1" for twist-lock connector, or "6" for mini DIN connector.

Ordering Examples: PX6000L1-050GI, 50 psi gage pressure transducer with 4 to 20 mA output, PTIH-10-6P, electrical connector and MS33656-4, male pressure port. PTS06A-10-6S, mating connector (sold separately).

PX6000L1-015AI, 15 psi absolute pressure transducer with 4 to 20 mA output, PTIH-10-6P electrical connector and MS33656-4, male pressure port. **PTS06A-10-6S,** mating connector (sold separately).

METRIC MODELS

Models with G ¼ Male Pressure Connection, Cable or mini DIN and 4 to 20 mA Output				
RAN	GE	MODEL NO.	COMPATIBLE METERS*	
ABSOLUTE	PRESSURE			
0 to 1 bar	0 to 15 psi	PXM6000MC[*]-001BARAI	DP41-S, DP25B-S	
0 to 1.60 bar	0 to 23 psi	PXM6000MC[*]-1.60BARAI	DP41-S, DP25B-S	
0 to 4 bar	0 to 58 psi	PXM6000MC[*]-004BARAI	DP41-S, DP25B-S	
0 to 6 bar	0 to 87 psi	PXM6000MC[*]-006BARAI	DP41-S, DP25B-S	
0 to 10 bar	0 to 145 psi	PXM6000MC[*]-010BARAI	DP41-S, DP25B-S	
0 to 16 bar	0 to 232 psi	PXM6000MC[*]-016BARAI	DP41-S, DP25B-S	
GAGE PRESSURE				
0 to 1 bar	0 to 15 psi	PXM6000MC[*]-001BARGI	DP41-S, DP25B-S	
0 to 1.60 bar	0 to 23 psi	PXM6000MC[*]-1.60BARGI	DP41-S, DP25B-S	
0 to 4 bar	0 to 58 psi	PXM6000MC[*]-004BARGI	DP41-S, DP25B-S	
0 to 6 bar	0 to 87 psi	PXM6000MC[*]-006BARGI	DP41-S, DP25B-S	
0 to 10 bar	0 to 145 psi	PXM6000MC[*]-010BARGI	DP41-S, DP25B-S	
0 to 16 bar	0 to 232 psi	PXM6000MC[*]-016BARGI	DP41-S, DP25B-S	
0 to 25 bar	0 to 363 psi	PXM6000MC[*]-025BARGI	DP41-S, DP25B-S	

Comes complete with 5-point calibration.

[*] = Insert "0" for 0.6 m (2') cable, "1" for twist-lock connector, or "6" for mini DIN connector. Ordering Example: PXM6000MC0-004BARGI, 4 bar gage pressure transmitter with 4 to 20 mA output, 0.6 m (2') cable and G $\frac{1}{4}$ male pressure port.

^{*} Visit us online for compatible meters.

^{*} Visit us online for compatible meters.