spirax /sarco

TI-S02-22 ST Issue 8

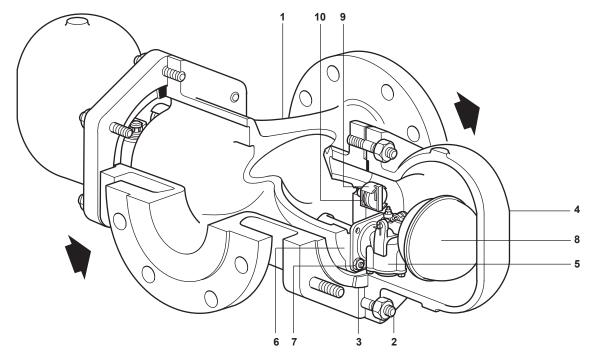
FT43

Cast Iron Ball Float Steam Traps DN80 and DN100

Sizes and pipe connections

DN80 and DN100

Standard flange: EN 1092 PN16. Flanges available on request: JIS 10, KS 10 and ASME 125.



Description

The FT43 is a cast iron bodied ball float steam trap having stainless steel working internals and automatic air venting facility. It is available with horizontal flanged connections only. If required, the covers can be drilled and tapped % BSP or NPT for the purpose of fitting drain cocks.

Standards

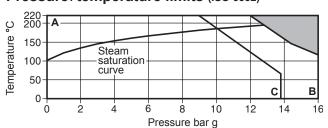
This product fully complies with the requirements of the European Pressure Equipment Directive 97/23/EC and carries the **(** mark when so required.

This product is available with a manufacturer's Typical Teat Report. Note: All certification/inspection requirements must be specified at the time of order placement.

Materials

	itoriaio					
No.	Part	Material				
1	Body	Cast iron	DIN 1691 GG 20			
2	Cover studs and nuts	Steel	BS 4439 Gr. 8.8 BS 3692 Gr. 8			
3	Cover gasket	Reinforced exfoliated graphite				
4	Cover	Cast iron	EN JL 1040			
5	Main valve assembly	Stainless steel	BS 3146 Pt. 2 ANC 2			
6	Main valve assembly gasket	Reinforced exfoliated graphite				
7	Main valve assembly studs and nuts	Stainless steel	BS 6105 A4-80			
8	Ball float and lever	Stainless steel	BS 1449 304 S16			
9	Air vent assembly	Stainless steel				
10	Air vent seat gasket	Stainless steel	BS 1449 409 S19			

Pressure/temperature limits (ISO 6552)

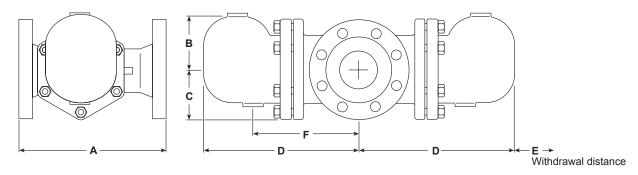


The product must not be used in this region.

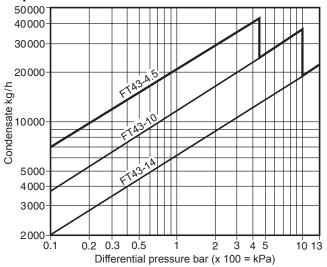
A - B Flanged EN 1092 PN16.A - C Flanged ASME 125, JIS 10 and KS 10.

	,			
Body de	esign conditions		PN16	
PMA	Maximum allowable pressure	16 bar g	@ 120°C	
TMA	Maximum allowable temperature	220°C @ 1	2.1 bar g	
Minimu	m allowable temperature		0°C	
РМО	Maximum operating pressure for saturated steam service	limited	to ∆PMX	
TMO	Maximum operating temperature	220°C @ 1	12.1 bar g	
Minimu	m operating temperature		0°C	
Note:	For lower operating temperatures	consult Spir	ax Sarco	
		FT43-4.5	4.5 bar	
ΔΡΜΧ	Maximum different pressure	FT43-10	10 bar	
		FT43-14	13 bar	
Designed for a maximum cold hydrauic test pressure of 24 bar g				

First for Steam Solutions



Capacities - DN80 and DN100



Additional cold water capacities from the thermostatic air vent under start-up conditions

Capacities shown above are based on condensate at satutation temperature. Under start-up conditions when the condensate is cold the internal thermostatic air vent will be open and provides additional capacity to the main valve. The following table gives the minimum additional cold water capacities from the air vent.

∆p (bar)	0.5	1	2	3	4.5	7	10	13
Size Minimum additonal cold water capa					сарас	ity (kg/	h)	
DN80 DN100	1080	1200	1240	1340	1400	2000	2600	3200

Dimensions / weights (approximate) in mm and kg

JIS/KS									
	PN16	10	ASME						
Size	Α	Α	Α	В	С	D	Е	F	Weight
DN80	350	350	343	140	123	387	200	310	72
DN100	352	350	350	140	123	387	200	310	74

Safety information and maintenanceFor full details see the Installation and Maintenance Instructions (IM-S02-30) supplied with the product.

Installation note: The FT43 must be installed with the direction of flow as indicated on the body, and with the float arm in a horizontal plane so that it rises and falls vertically.

Disposal: This procuct is recyclable. Providing due care is taken no ecological hazard is anticipated with its disposal.

Example: 1 off Spirax Sarco CDN100 FT43-4.5 ball float steam trap flanged to EN 1092 PN16, with cast iron body and cover with thermostatic air vent.

Spare partsThe spare parts available are shown in heavy outline. Parts drawn in broken line are not supplied as spares.

Available spares

Main valve assembly	5, 6, 7
Ball float and lever	8
Air vent assembly	9, 10
Set of gaskets	3, 6, 10

Note: For a complete overhaul 2 x each spare is required, with the exception of the gaskets and main valve assembly kit.

How to order spares
Always order spares by using the description given in the column headed 'Available spares' and state the size and type of trap. Example: 1 - Air vent assembly for a Spirax Sarco DN80 FT43-45

