

Obround Weld Pad Gages Series OBWP

Data Sheet 02-0070 01/16


Uncompromising levels of quality, safety and technological excellence are standard features in the complete line of L.J. Star Incorporated Obround Weld Pad Gages.

Description

Obround Weld Pad Gages are designed to be welded to process vessels. They consist of a weld pad, glass, gaskets, cover flange and bolting. Visible glass sizes range from 1" to 4" in width and 6" to 24" in length. The sight glass is clamped in place by a gasketed glass retainer held by threaded studs and nuts. L.J. Star Inc. obround sight gages are suitable for ASME code requirements. They are designed for 150 psi working pressure @ 500°F depending on gasketing. They may be specified with flat or curved weld pads to fit vessel geometry. For rubber lined vessels, the corners of the weld pad are radiused for an even and consistent lining.

Materials of Construction

- Standard alloys
 316L stainless steel; carbon steel
- Standard gasket materials
 EPDM and Gylon® 3504
- Optional gasket materials silicone, rubber, PTFE and non-asbestos gaskets
- Standard Window Material:



Obround Weld Pad Gages

Materials of Construction

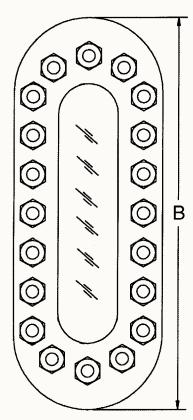
- Tempered borosilicate
- Optional window materials:
 - Quartz glass for high temperature and thermal shock
 - Acrylic window (no cover flange) for water service
- Glass protection shields available

Ordering Information

Contact your nearest L.J. Star representative

Obround Weld Pad Gages

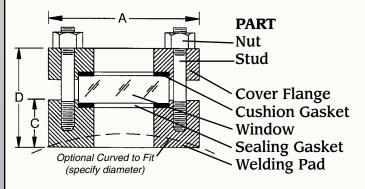
Rated to 150 PSIG @ 500°F (1034 kPa @ 260°C)



Model No.	View Size (± 1/8")		Outside Pad Dimensions (± 1/8')							
			Width		Length		Thick.		A.O.H.	
	Inches (mm)		A (222.222)		В (т		(manus)		D (*******)	
	Hiches	(111111)	In	(mm)	In	(mm)	In	(mm)	In	(mm)
OBWP2-6	2 x 6	(51 x 152)	5	(127)	10	(254)	1.5	(38)	3.8	(97)
OBWP2-12	2 x 12	(51 x 305)	5	(127)	16	(408)	1.5	(38)	3.8	(97)
OBWP2-18	2 x 18	(51 x 457)	5	(127)	22	(559)	1.5	(38)	3.8	(97)
OBWP2-24	2 x 24	(51 x 610)	5	(127)	28	(711)	1.5	(38)	3.8	(97)
OBWP3-6	3 x 6	(76 x 152)	6	(152)	11	(279)	1.5	(38)	3.8	(97)
OBWP3-12	3 x 12	(76 x 305)	6	(152)	17	(432)	1.5	(38)	3.8	(97)
OBWP3-18	3 x 18	(76 x 457)	6	(152)	23	(584)	1.5	(38)	3.8	(97)
OBWP3-24	3 x 24	(76 x 610)	6	(152)	29	(737)	1.5	(38)	3.8	(97)
OBWP4-6	4 x 6	(102 x 152)	7	(176)	11	(279)	1.5	(38)	3.8	(97)
OBWP4-12	4 x 12	(102 x 305)	7	(176)	17	(432)	1.5	(38)	3.8	(97)
OBWP4-18	4 x 18	(102 x 457)	7	(176)	23	(584)	1.5	(38)	3.8	(97)
OBWP4-24	4 x 24	(102 x 610)	7	(176)	29	(737)	1.5	(38)	3.8	(97)

Fabrication Note: It is the vessel fabricator's responsibility to verify that the weld pad offers sufficient reinforcement for their particular application.

Options include flat gasket seat and rounded inside corners for rubber lining, internal wash nozzles, outer safety shield, custom size view, special materials, etc.



STANDARD MATERIALS

SA194 2H Zinc plated alloy steel
SA193 B7 Zinc plated alloy steel, B8,
B8M Class 2 SS
SA516-70, SA240, T304, T316
Compressed Non-Asbestos Fiber
Tempered Borosilicate Glass
EPDM*, Viton*, Silicone Rubber*, PTFE
SA516-70, SA240, T304L, T316L

*recommended gasket material

Note: A reuseable weld spacer is recommended during welding to prevent distortion.

The specifications contained herein are subject to change without notice and any user of said specifications should verify from the manufacturer that the specifications are currently in effect. Otherwise, the manufacturer assumes no responsibility for the use of specifications which may have been changed and are no longer in effect.



Copyright 1995 L.J. Star Incorporated • Printed in U.S.A